IGS-P9164 Series



▶ Industrial IEC 61850-3 20-port managed Gigabit Ethernet switch

Features

- Designed for power substation / Railway application and fully compliant with the requirement of IEC 61850-3 and IEEE 1613
- Support **O-Ring** (recovery time < 30ms over 250 units of connection) and MSTP(RSTP/STP compatible) for Ethernet Redundancy
- **Open-Ring** support the other vendor's ring technology in open architecture
- **O-Chain** allow multiple redundant network rings
- Support standard IEC 62439-2 MRP*NOTE (Media Redundancy Protocol) functio
- Support IEEE 1588v2 clock Synchronization
- Support IPV6 new internet protocol version
- Support Modbus TCP protocol
- Provided HTTPS/SSH protocol to enhance network security
- Support IEEE 802.3az Energy-Efficient Ethernet technology
- Support SMTP client and NTP server protocol
- Support IP-based bandwidth management
- Support application-based QoS management
- Support Device Binding security function
- Support DOS/DDOS auto prevention
- IGMP v2/v3 (IGMP snooping support) for filtering multicast traffic
- Support SNMP v1/v2c/v3 & RMON & 802.1Q VLAN Network Management
- Support ACL, TACACS+ and 802.1x User Authentication for security
- Support 9.6K Bytes Jumbo Frame
- Support DBU-01 backup unit to quickly backup/restore configuration
- Multiple notification for warning of unexpected event
- Support **DBU-01** backup unit device to quickly backup/restore configuration
- Web-based ,Telnet, Console (CLI), and Windows utility (Open-Vision) configuration
- Support LLDP Protocol
- Rigid IP-30 housing design
- DIN-Rail and wall mounting enabled






















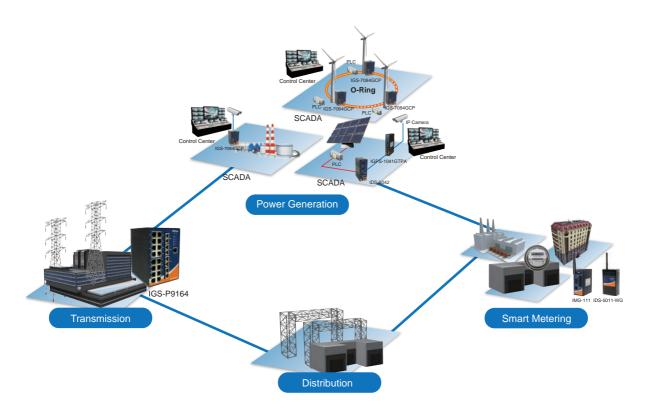


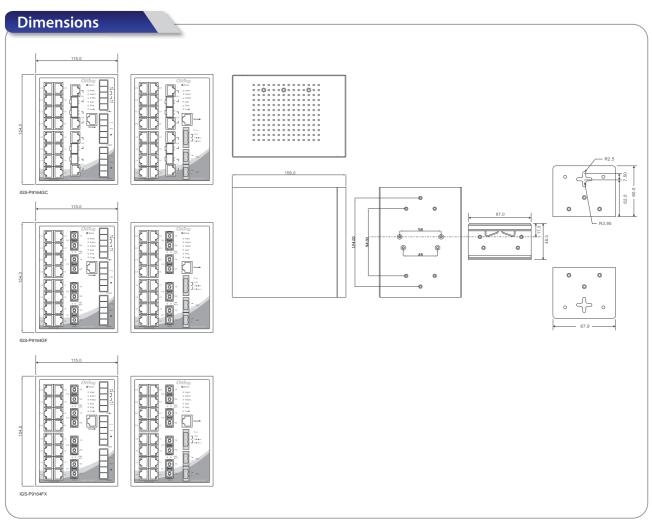
Introduction

IGS-P9164 series are IEC 61850-3 managed redundant ring Ethernet switches. These switches are designed for power substation application and rolling stock application, fully compliant with the requirement of IEC 61850-3 and IEEE 1613. **IGS-P9164GF** series are IEC 61850-3 managed redundant ring Ethernet switch with 16x10/100/1000Base-T(X) ports and 4x1000Base-X optical fiber port with SC connector. **IGS-P9164FX** series are IEC 61850-3 managed redundant ring Ethernet switch with 16x10/100/1000Base-T(X) ports and 4x100Base-FX optical fiber port with SC connector. **IGS-P9164GC** series are IEC 61850-3 managed redundant ring Ethernet switch with 16x10/100/1000Base-T(X) ports and 4xGigabit combo ports with SFP socket. With completely support of Ethernet Redundancy protocol, **O-Ring** (recovery time < 30ms over 250 units of connection) and MSTP (RSTP/STP compatible) can protect your mission-critical applications from network interruptions or temporary malfunctions with its fast recovery technology. And support wide operating temperature from -40°C to 85°C. IGS-P9164GF(X) series can also be managed centralized and convenient by Open-Vision, Except the Web-based interface, Telnet and console (CLI) configuration. Therefore, the switch is one of the most reliable choice for highly-managed and Fiber Ethernet application.

- **O-Ring**: O-Ring is ORing's proprietary redundant ring technology, with recovery time of less 30 milliseconds and up to 250 nodes. The O-Ring redundant ring technology can protect mission-critical application from network interruptions or temporary malfunction with its fast recover technology.
- **Open-Ring**: Open-Ring is an enhanced redundant technology that makes ORing's switches compatible with other vendor's proprietary redundant ring technologies. It enables ORing's switches to form a single ring with other vendor's switch. In cases where the ring is setup using proprietary technology, ORing offers a compatibility service where ORing can make its switches compatible with your particular network requirements.
- **O-Chain**: O-Chain is the revolutionary network redundancy technology that provides the add-on network redundancy topology for any backbone network, O-Chain allows multiple redundant network rings of different redundancy protocols to join and function together as a larger and more robust compound network topology.

 O-Chain providing ease-of-use while maximizing fault-recovery swiftness, flexibility, compatibility, and cost-effectiveness in one set of network redundancy topology.
- MRP: Media Redundancy Protocol (MRP*NOTE) is a data network protocol standardized by the IEC 62439-2. It allows rings of Ethernet switches to overcome any single failure with recovery time much faster than achievable with Spanning Tree Protocol.
- **IP-based Bandwidth Management**: The switch provide advanced IP-based bandwidth management which can limit the maximum bandwidth for each IP device. User can configure IP camera and NVR with more bandwidth and limit other device bandwidth.
- Application-Based QoS: The switch also support application-based QoS. Application-based QoS can set highest priority for data stream according to TCP/UDP port number.
- **Device Binding Function**: ORing special Device Binding function can only permit allowed IP address with MAC address to access the network. Hacker cannot access the IP surveillance network without permission. It can avoid hacker from stealing video privacy data and attacking IP camera, NVR and controllers.
- Advanced DOS/DDOS Auto Prevention: The switch also provided advanced DOS/DDOS auto prevention. If there is any IP flow become big in short time, the switch will lock the source IP address for certain time to prevent the attack. It's hardware based prevention so it can prevent DOS/DDOS attack immediately and completely.
- **IEEE 1588 Technology:** The IEEE 1588 technology can fulfill precision time synchronization requirements for protection and control applications.
- **Modbus TCP**: This is a Modbus variant used for communications over TCP/IP networks.
- **IEEE 802.3az Energy-Efficient Ethernet**: This is a set of enhancements to the twisted-pair and backplane Ethernet family of networking standards that will allow for less power consumption during periods of low data activity. The intention was to reduce power consumption by 50% or more.

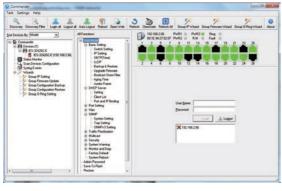




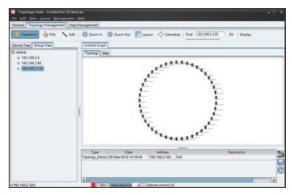
(Unit=mm)

Open-Vision

ORing's switches are intelligent switches. Different from other traditional redundant switches, ORing provides a set of Windows utility (Open-Vision) for user to manage and monitor all of industrial Ethernet switches on the industrial network.







Topology View

Specifications

ORing Switch Model		IGS-P9164GF-MM	IGS-P9164FX-MM	IGS-P9164GF-SS	IGS-P9164FX-SS	IGS-P9164GC	
Physical Ports							
10/100/1000Base-T(X) Po	rts in RJ45 Auto MDI/MDIX			16			
Gigabit Combo Port with 10/100/1000Base-T(X) and 100/1000Base-X SFP Port				-		4	
	Fiber Ports Number	4				-	
	Fiber Ports Standard	1000Base-SX	100Base-FX	1000Base-LX	100Base-FX	-	
	Fiber Mode	Multi-mode	Multi-mode	Single-mode	Single-mode	-	
	Fiber Diameter (µm)	62.5/125 μm 50/125 μm	62.5/125 μm 50/125 μm	9/125 μm	9/125 μm	-	
	Fiber Optical Connector	SC	SC	SC	SC	-	
	Typical Distance (km)	0.55 km	2 km	10 km	30 km	-	
Fiber Ports Specifications	Wavelength (nm)	850 nm	1310 nm	1310 nm	1310 nm	-	
	Max. Output Optical Power (dBm)	-4 dBm	-14 dBm	−3 dBm	-8 dBm	-	
	Min. Output Optical Power (dBm)	-9.5 dBm	-23.5 dBm	-9.5 dBm	-15 dBm	-	
	Max. Input Optical Power (Saturation)	0 dBm	0 dBm	-3 dBm	0 dBm	-	
	Min. Input Optical Power (Sensitivity)	-18 dBm	-31 dBm	-20 dBm	-34 dBm		
Link Budget (dB)		8.5 dB	7.5 dB	10.5 dB	19 dB	-	
Technology							
Ethernet Standards		IEEE 802.1p for COS (Cla IEEE 802.1Q for VLAN Ta IEEE 802.1w for RSTP (R IEEE 802.1s for MSTP (N IEEE 802.1x for Authent	e-TX and 100Base-FX ase-T X tirol Link Aggregation Control P sss of Service) gging Japid Spanning Tree Protoco Multiple Spanning Tree Protoco	ool)			
MAC Table	MAC Table		8K				
Packet Buffer	Packet Buffer		4Mbits				
Priority Queues		8					
Processing		Store-and-Forward					
Switch Properties		Switching latency: 7 us Switching bandwidth: 40Gbps Max. Number of Available VLANs: 4095 VLAN ID Range : VID 1 to 4094 IGMP multicast groups: 128 for each VLAN Port rate limiting: User Define					
Jumbo frame		Up to 9.6K Bytes					
Security Features		Device Binding security feature Enable/disable ports, MAC based port security Port based network access control (802.1x) VLAN (802.1Q) to segregate and secure network traffic Radius centralized password management SNMPv3 encrypted authentication and access security Https / SSH enhance network security					

Software Features	STP/RSTP/MSTP (IEEE 802.1D/w/s) Redundant Ring (O-Ring) with recovery time less than 30ms over 250 units TOS/Diffserv supported Quality of Service (802.1p) for real-time traffic VLAN (802.1Q) with VLAN tagging and GVRP supported IGMP Snooping IP-based bandwidth management Application-based QoS management DOS/DDOS auto prevention Port configuration, status, statistics, monitoring, security DHCP Server/Client/Relay SMTP Client Modbus TCP NTP server O-Ring Open-Ring				
Network Redundancy	O-Chain MRP*NOTE Fast Recovery MSTP (RSTP/STP compatible)				
RS-232 Serial Console Port	RS-232 in RJ45 connec	tor with console cable.	115200bps, 8, N, 1		
LED Indicators					
Power Indicator(PWR)	Green: Power LED x 3				
Ring Master Indicator (R.M.)		he system is operating in	-		
O-Ring Indicator (Ring)		he system operating in O tes that the Ring is broke			
Fault Indicator(Fault)	Amber: Indicate unexpected event occurred				
10/100/1000Base-T(X) RJ45 Port Indicato	Green for Link/Act indicator. Dual color LED for speed indicator: Green for 1000Mbps indicator / Amber for 100Mbps indicator / Off light for 10Mbps indicator				
1000Base-X Fiber Port Indicator	Green for port Link/Act. (for IGS-P9164GF series)				
100Base-FX Fiber Port Indicator	Green for port Link/Act. (for IGS-P9164GFX series)				
100/1000Base-X SFP Port Indicator Green for port Link/Act. (for IGS-P9164GC series)					
Fault contact					
Relay	Relay output to carry ca	apacity of 1A at 24VDC o	n 3-pin terminal block		
Power	W 11 D 1	12 . 400/DC . 2			
Redundant Input Power	LV model : Dual power inputs. 12~48VDC on 2-pin terminal block HV model : Dual power inputs. 85~264VAC/88~373VDC on 3-pin terminal block LV : 18Watts LV : 21Watts LV : 17Watts LV : 17Watts			LV : 17Watts	
Power Consumption (Typ.)	HV: 18.5Watts	HV: 20.7Watts	HV: 18.5Watts	HV: 19.3Watts	HV: 18Watts
Overload Current Protection	Present				
Reverse Polarity Protection	Present				
Physical Characteristics	10.00				
Enclosure	IP-30		06: 1)		
D: : (M/ D II)	11 F (NA) 1 F O (D) 1 F				
Dimensions (W x D x H)	115 (W) x 159 (D) x 15			IV Model · 1769 a	IV Model · 1750 a
Dimensions (W x D x H) Weight (g)	115 (W) x 159 (D) x 15 LV Model : 1780 g HV Model : 2216 g	64 (H)mm (4.53 x 6.3 x 6 LV Model : 1769 g HV Model : 2205 g	LV Model : 1780 g HV Model : 2216 g	LV Model : 1769 g HV Model : 2205 g	LV Model : 1750 g HV Model : 2186 G
	LV Model : 1780 g HV Model : 2216 g	LV Model : 1769 g HV Model : 2205 g	LV Model : 1780 g	J	
Weight (g) Environmental Storage Temperature	LV Model : 1780 g HV Model : 2216 g -40 to 85°C (-40 to 185	LV Model : 1769 g HV Model : 2205 g	LV Model : 1780 g	J	
Weight (g) Environmental Storage Temperature Operating Temperature	LV Model : 1780 g HV Model : 2216 g -40 to 85°C (-40 to 185 -40 to 85°C (-40 to 185	LV Model : 1769 g HV Model : 2205 g 5°F)	LV Model : 1780 g	J	
Weight (g) Environmental Storage Temperature Operating Temperature Operating Humidity	LV Model : 1780 g HV Model : 2216 g -40 to 85°C (-40 to 185	LV Model : 1769 g HV Model : 2205 g 5°F)	LV Model : 1780 g	J	
Weight (g) Environmental Storage Temperature Operating Temperature Operating Humidity Regulatory approvals	LV Model: 1780 g HV Model: 2216 g -40 to 85°C (-40 to 185 -40 to 85°C (-40 to 185 5% to 95% Non-conde	LV Model : 1769 g HV Model : 2205 g 5°F) 5°F)	LV Model : 1780 g HV Model : 2216 g	HV Model : 2205 g	
Weight (g) Environmental Storage Temperature Operating Temperature Operating Humidity Regulatory approvals EMC	LV Model: 1780 g HV Model: 2216 g -40 to 85°C (-40 to 185 -40 to 85°C (-40 to 185 5% to 95% Non-conde	LV Model : 1769 g HV Model : 2205 g °F) ensing	LV Model : 1780 g HV Model : 2216 g	HV Model : 2205 g	
Weight (g) Environmental Storage Temperature Operating Temperature Operating Humidity Regulatory approvals EMC EMI	LV Model: 1780 g HV Model: 2216 g -40 to 85°C (-40 to 185 -40 to 85°C (-40 to 185 5% to 95% Non-conde CE EMC (EN55024, EN EN 55032, CISPR32, EN	LV Model: 1769 g HV Model: 2205 g 5°F) ensing 55032), IEC 61850-3, IEE	LV Model : 1780 g HV Model : 2216 g EE 1613, EN50155 (EN50	HV Model : 2205 g	
Weight (g) Environmental Storage Temperature Operating Temperature Operating Humidity Regulatory approvals EMC	LV Model: 1780 g HV Model: 2216 g -40 to 85°C (-40 to 185 -40 to 85°C (-40 to 185 5% to 95% Non-conde CE EMC (EN55024, EN 5 EN 55032, CISPR32, EN EN 55024 (IEC/EN 6100	LV Model: 1769 g HV Model: 2205 g 5°F) ensing 55032), IEC 61850-3, IEE 161000-3-2, EN 61000-3	LV Model : 1780 g HV Model : 2216 g EE 1613, EN50155 (EN50 B-3, FCC Part 15B class A,	HV Model : 2205 g	HV Model: 2186 G

Free Fall	IEC60068-2-31				
Vibration	IEC60068-2-6				
Safety	EN60950-1				
Other	IEC 61850-3, EN 50155				
MTBF	LV:204467 HV:250111	LV:236,923 HV:300,460	LV:224,681 HV:281,040	LV:196,356 HV:238,082	LV:299,365 HV:408,521
Warranty	5 years				

Ordering Information



Code Definition	10/100/1000Base-T(X) Port Number	Additional Port Number	Additional Port Type	Fiber Optical Mode	Fiber Optical Connector
Option	- 16: 16 ports	- 4: 4 ports	 GF: 1000Base-X optical fiber port FX: 100Base-FX optical fiber port GC: Gigabit combo port 	- MM : Multi-mode - SS : Single-mode	- SC: SC connector

	Model Name	Description
	IGS-P9164FX-MM-SC-LV	Industrial IEC 61850-3 20-port managed Gigabit Ethernet switch with 16x10/100/1000Base-T(X) and 4x100Base-FX, multi-mode, 2Km/1310nm, SC connector, low-voltage power inputs
	IGS-P9164FX-SS-SC-LV	Industrial IEC 61850-3 20-port managed Gigabit Ethernet switch with 16x10/100/1000Base-T(X) and 4x100Base-FX, single-mode, 30Km/1310nm, SC connector, low-voltage power inputs
	IGS-P9164FX-MM-SC-HV_US	Industrial IEC 61850-3 20-port managed Gigabit Ethernet switch with 16x10/100/1000Base-T(X) and 4x100Base-FX, multi-mode, 2Km/1310nm, SC connector, high-voltage power inputs, US power cord
	IGS-P9164FX-MM-SC-HV_UK	Industrial IEC 61850-3 20-port managed Gigabit Ethernet switch with 16x10/100/1000Base-T(X) and 4x100Base-FX, multi-mode, 2Km/1310nm, SC connector, high-voltage power inputs, UK power cord
	IGS-P9164FX-MM-SC-HV_EU	Industrial IEC 61850-3 20-port managed Gigabit Ethernet switch with 16x10/100/1000Base-T(X) and 4x100Base-FX, multi-mode, 2Km/1310nm, SC connector, high-voltage power inputs, EU power cord
	IGS-P9164FX-MM-SC-HV_JP	Industrial IEC 61850-3 20-port managed Gigabit Ethernet switch with 16x10/100/1000Base-T(X) and 4x100Base-FX, multi-mode, 2Km/1310nm, SC connector, high-voltage power inputs, JP power cord
Available Model	IGS-P9164FX-SS-SC-HV_US	Industrial IEC 61850-3 20-port managed Gigabit Ethernet switch with 16x10/100/1000Base-T(X) and 4x100Base-FX, single-mode, 30Km/1310nm, SC connector, high-voltage power inputs, US power cord
Model	IGS-P9164FX-SS-SC-HV_UK	Industrial IEC 61850-3 20-port managed Gigabit Ethernet switch with 16x10/100/1000Base-T(X) and 4x100Base-FX, single-mode, 30Km/1310nm, SC connector, high-voltage power inputs, UK power cord
	IGS-P9164FX-SS-SC-HV_EU	Industrial IEC 61850-3 20-port managed Gigabit Ethernet switch with 16x10/100/1000Base-T(X) and 4x100Base-FX, single-mode, 30Km/1310nm, SC connector, high-voltage power inputs, EU power cord
	IGS-P9164FX-SS-SC-HV_JP	Industrial IEC 61850-3 20-port managed Gigabit Ethernet switch with 16x10/100/1000Base-T(X) and 4x100Base-FX, single-mode, 30Km/1310nm, SC connector, high-voltage power inputs, JP power cord
	IGS-P9164GF-MM-SC-LV	Industrial IEC 61850-3 20-port managed Gigabit Ethernet switch with 16x10/100/1000Base-T(X) and 4x1000Base-SX, multi-mode, 550m/850nm, SC connector, low-voltage power inputs
	IGS-P9164GF-SS-SC-LV	Industrial IEC 61850-3 20-port managed Gigabit Ethernet switch with 16x10/100/1000Base-T(X) and 4x1000Base-LX, single-mode, 10Km/1310nm, SC connector, low-voltage power inputs
	IGS-P9164GF-MM-SC-HV_US	Industrial IEC 61850-3 20-port managed Gigabit Ethernet switch with 16x10/100/1000Base-T(X) and 4x1000Base-SX, multi-mode, 550m/850nm, SC connector, high-voltage power inputs, US power cord
	IGS-P9164GF-MM-SC-HV_UK	Industrial IEC 61850-3 20-port managed Gigabit Ethernet switch with 16x10/100/1000Base-T(X) and 4x1000Base-SX, multi-mode, 550m/850nm, SC connector, high-voltage power inputs, UK power cord

	Model Name	Description
	IGS-P9164GF-MM-SC-HV_EU	Industrial IEC 61850-3 20-port managed Gigabit Ethernet switch with 16x10/100/1000Base-T(X) and 4x1000Base-SX, multi-mode, 550m/850nm, SC connector, high-voltage power inputs, EU power cord
	IGS-P9164GF-MM-SC-HV_JP	Industrial IEC 61850-3 20-port managed Gigabit Ethernet switch with 16x10/100/1000Base-T(X) and 4x1000Base-SX, multi-mode, 550m/850nm, SC connector, high-voltage power inputs, JP power cord
	IGS-P9164GF-SS-SC-HV_US	Industrial IEC 61850-3 20-port managed Gigabit Ethernet switch with 16x10/100/1000Base–T(X) and 4x1000Base–LX, single-mode, 10Km/1310nm, SC connector, high-voltage power inputs, US power cord
	IGS-P9164GF-SS-SC-HV_UK	Industrial IEC 61850-3 20-port managed Gigabit Ethernet switch with 16x10/100/1000Base–T(X) and 4x1000Base–LX, single–mode, 10Km/1310nm, SC connector, high-voltage power inputs, UK power cord
Available	IGS-P9164GF-SS-SC-HV_EU	Industrial IEC 61850-3 20-port managed Gigabit Ethernet switch with 16x10/100/1000Base-T(X) and 4x1000Base-LX, single-mode, 10Km/1310nm, SC connector, high-voltage power inputs, EU power cord
Model	IGS-P9164GF-SS-SC-HV_JP	Industrial IEC 61850-3 20-port managed Gigabit Ethernet switch with 16x10/100/1000Base-T(X) and 4x1000Base-LX, single-mode, 10Km/1310nm, SC connector, high-voltage power inputs, JP power cord
	IGS-P9164GC-LV	Industrial IEC 61850-3 20-port managed Gigabit Ethernet switch with 16x10/100/1000Base-T(X) and 4xGigabit combo ports, SFP socket, low-voltage power inputs
	IGS-P9164GC-HV_US	Industrial IEC 61850-3 20-port managed Gigabit Ethernet switch with 16x10/100/1000Base-T(X) and 4xGigabit combo ports, SFP socket, high-voltage power inputs, US power cord
	IGS-P9164GC-HV_UK	Industrial IEC 61850-3 20-port managed Gigabit Ethernet switch with 16x10/100/1000Base–T(X) and 4xGigabit combo ports, SFP socket, high-voltage power inputs, UK power cord
	IGS-P9164GC-HV_EU	Industrial IEC 61850-3 20-port managed Gigabit Ethernet switch with 16x10/100/1000Base-T(X) and 4xGigabit combo ports, SFP socket, high-voltage power inputs, EU power cord
	IGS-P9164GC-HV_JP	Industrial IEC 61850-3 20-port managed Gigabit Ethernet switch with 16x10/100/1000Base-T(X) and 4xGigabit combo ports, SFP socket, high-voltage power inputs, JP power cord
Packing List IGS-P9164GF(X) or GC x 1 DIN-Rail Kit x 1 AC power cord (for HV only) ORing Tool CD x 1 Wall-mount Kit x 2 Quick Installation Guide x 1 Console Cable x 1		Optional Accessories (Can be purchased separately) Open-Vision M500: Powerful Network Management Windows Utility Suit, 500 IP devices DR/SDR/DRP Series DIN-Rail power supply