RES-P9242GCL Series

Industrial IEC 61850-3 26-port rack mount managed Ethernet switch with 24x10/100Base-T(X) and 2xGigabit combo ports, SFP socket

5

Features

- Designed for Power substation application and fully compliant with the IEC 61850-3 and IEEE 1613
- Support O-Ring (recovery time < 30ms) and MSTP(RSTP/STP compatible) for Ethernet Redundancy</p>
- > O-Chain allow multiple redundant network rings
- Support standard IEC 62439-2 MRP*NOTE (Media Redundancy Protocol) function
- Support IEEE 1588v2 clock Synchronization
- Support IPV6 new internet protocol version
- Support Modbus TCP protocol
- Support IEEE 802.3az Energy-Efficient Ethernet technology
- Provided HTTPS/SSH protocol to enhance network security
- Support SMTP client and NTP server protocol
- Support application-based QoS management
- Support Device Binding security function
- Support DOS/DDOS auto prevention
- IGMP v2/v3 (IGMP snooping support) for filtering multicast traffic
- Support SNMP v1/v2c/v3 & RMON & 802.1Q VLAN Network Management
- Support ACL and 802.1x User Authentication for security
- SFP socket support DDM function
- Multiple notification for warning of unexpected event
- Support backup unit device DBU-01 for quickly backup/restore configuration
- Web-based ,Telnet, Console (CLI), and Windows utility (**Open-Vision**) configuration
- Support LLDP Protocol
- LED in front and Line in back design
- > 19 inches rack mountable design

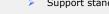














*NOTE: This function is available by request only

Introduction

RES-P9242GCL series are 26-port rack mount managed redundant ring Ethernet switch with 24x10/100Base-T(X) and 2xGigabit Combo ports, SFP socket. These switches are designed for power substation application, and it is fully compliant with the requirement of IEC 61850-3 and IEEE 1613. These switches support Ethernet Redundancy protocol, **O-Ring** (recovery time < 30ms), O-Chain, MRP*NOTE, Fast Recovery and MSTP (RSTP/STP compatible) can protect your mission-critical applications from network interruptions or temporary malfunctions with its fast recovery technology. RES-P9242GCL series can also be managed centralized and convenient by Open-Vision, as well as the Web-based interface, Telnet and console (CLI) configuration. Therefore, the switch is one of the most reliable choice for highly-managed and Fiber Ethernet application.

- O-Ring: O-Ring is ORing's proprietary redundant ring technology, with recovery time of less 10 milliseconds and up to 250 nodes. The O-Ring redundant ring technology can protect mission-critical application from network interruptions or temporary malfunction with its fast recover technology.
- O-Chain: O-Chain is the revolutionary network redundancy technology that provides the add-on network redundancy topology for any backbone network, O-Chain allows multiple redundant network rings of different redundancy protocols to join and function together as a larger and more robust compound network topology. O-Chain providing ease-of-use while maximizing fault-recovery swiftness, flexibility, compatibility, and cost-effectiveness in one set of network redundancy topology.
- MRP*NOTE: Media Redundancy Protocol (MRP) is a data network protocol standardized by the IEC 62439-2. It allows rings of Ethernet switches to overcome any single failure with recovery time much faster than achievable with Spanning Tree Protocol.
- <u>Application-Based QoS</u>: The switch also support application-based QoS. Application-based QoS can set highest priority for data stream according to TCP/UDP port number.
- <u>Device Binding Function</u>: ORing special Device Binding function can only permit allowed IP address with MAC address to access the network. Hacker cannot access the IP surveillance network without permission. It can avoid hacker from stealing video privacy data and attacking IP camera, NVR and controllers.
- Advanced DOS/DDOS Auto Prevention: The switch also provided advanced DOS/DDOS auto prevention. If there is any IP flow become big in short time, the switch will lock the source IP address for certain time to prevent the attack. It's hardware based prevention so it can prevent DOS/DDOS attack immediately and completely.
- **IEEE 1588v2 Technology :** The IEEE 1588v2 technology can fulfill precision time synchronization requirements for protection and control applications.
- Modbus TCP: This is a Modbus variant used for communications over TCP/IP networks.
- IEEE 802.3az Energy-Efficient Ethernet: This is a set of enhancements to the twisted-pair and
 backplane Ethernet family of networking standards that will allow for less power consumption during periods of low
 data activity. The intention was to reduce power consumption by 50% or more.

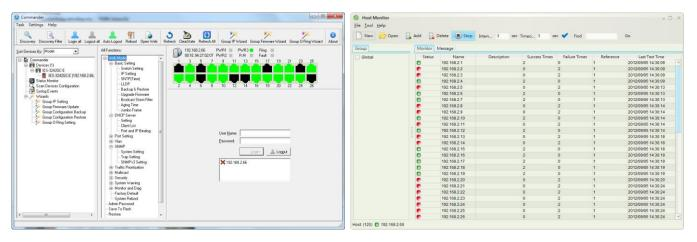
*NOTE: This function is available by request only



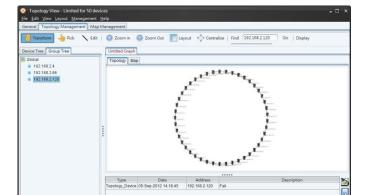
Network connection

Open-Vision

ORing's switches are intelligent switches. Different from other traditional redundant switches, ORing provides a set of Windows utility (Open-Vision) for user to manage and monitor all of industrial Ethernet switches on the industrial network.

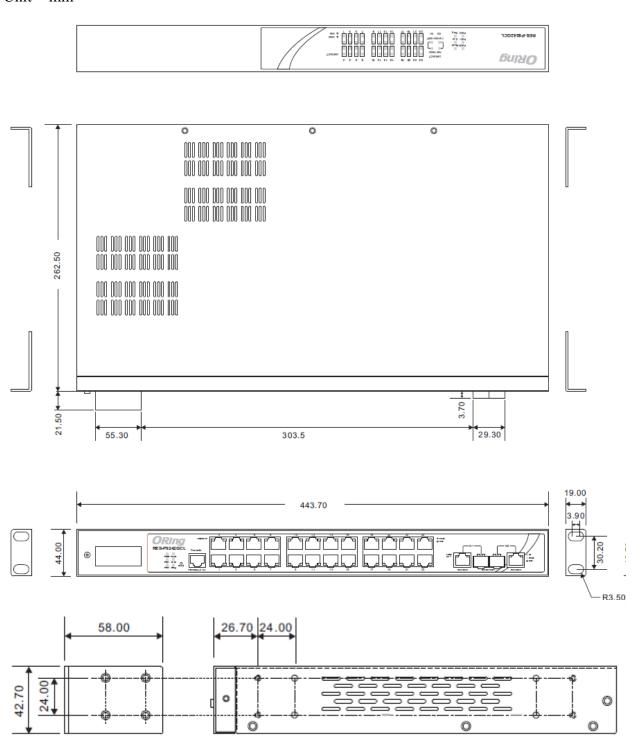


Commander Host Monitor



Dimension





Specifications

ORing Switch Model	RES-P9242GCL-LV	RES-P9242GCL-HV
Physical Ports		
10/100 Base-T(X) Ports in RJ45		
Auto MDI/MDIX	24	
Gigabit combo port with		
10/100/1000Base-T(X) and	2	
1000Base-X SFP		
Technology		
	IEEE 802.3 for 10Base-T	
	IEEE 802.3u for 100Base-TX	
	IEEE 802.3ab for 1000Base-T	
	IEEE 802.3z for 1000Base-X	
	IEEE 802.3x for Flow control	
	IEEE 802.3ad for LACP (Link Aggregation Control Protoco	ol)
Ethernet Standards	IEEE 802.1D for STP (Spanning Tree Protocol)	
	IEEE 802.1p for COS (Class of Service)	
	IEEE 802.1Q for VLAN Tagging	
	IEEE 802.1w for RSTP (Rapid Spanning Tree Protocol)	
	IEEE 802.1s for MSTP (Multiple Spanning Tree Protocol)	
	IEEE 802.1X for Authentication	
	IEEE 802.1AB for LLDP (Link Layer Discovery Protocol)	
MAC Table	8k	
Priority Queues	8	
Processing	Store-and-Forward	
3	Switching latency: 7 us	
	Switching bandwidth: 8.8Gbps	
	Max. Number of Available VLANs: 4095	
Switch Properties	VLAN ID Range: VID 1 to 4094	
	IGMP multicast groups: 256 for each VLAN	
	Port rate limiting: User Define	
	Device Binding security feature	
	Enable/disable ports, MAC based port security	
	Port based network access control (802.1x)	
	MAC-based authentication (802.1x)	
	Guest VLAN	
Security Features	VLAN (802.1Q) to segregate and secure network traffic	
,	Radius centralized password management	
	SNMPv3 encrypted authentication and access security	
	Https / SSH enhance network security	
	Web and CLI authentication and authorization	
	IP source guard	
	IEEE 802.1D Bridge, auto MAC address learning/aging an	nd MAC address (static)
	Multiple Registration Protocol (MRP)	
	MSTP (RSTP/STP compatible)	
	TOS/Diffserv supported	
	Quality of Service (802.1p) for real-time traffic	
	VLAN (802.1Q) with VLAN tagging	
	IGMP v2/v3 Snooping	
Software Features	Application-based QoS management	
	DOS/DDOS auto prevention	
	Port configuration, status, statistics, monitoring, security	
	DHCP Server/Client/Relay	
	Modbus TCP	
	SMTP Client	
	NTP server	
	O-Ring	
	O-Chain	
Network Redundancy	MRP*Note	
3	Fast Recovery	
	L FACT KOCOVOCV	

LED indicators			
Power Indicator	Green: Power LED x 3		
Ring Master Indicator	Green: Indicates that the system is operating in O-Ring Master mode		
O-Ring Indicator	Green: Indicates that the system operating in O-Ring mode		
C King Marcacol	Green Blinking: Indicates that the Ring is broken.		
Fault Indicator	Amber : Indicate unexpected event occurred		
10/100Base-T(X) RJ45 port indicator	Green at left for port Link/Act.		
10/100/1000Base-T(X) RJ45 Port	Amber at right for speed indicator (On for 100Mbps, Off for 10Mbps indicator)		
Indicator	Green for Link/Act indicator. Dual color LED for speed indicator: Green for 1000Mbps, Amber for 100Mbps, Off-light for 10Mbps		
100/1000Base-X SFP Port Indicator	Green for port Link/Act.		
Fault contact			
Relay	Relay output to carry capacity of 1A at 24VDC		
Power			
	Dual 24/48VDC (24~72VDC) power inputs at terminal		
Power Input	block	Dual 125~370VDC / 100~240VAC power inputs	
Power consumption (Typ.)	19W	19.8W	
Overload current protection	Present		
Reverse Polarity Protection	Present		
Physical Characteristic			
Enclosure	19 inches rack mountable		
Dimension (W x D x H)	443.7(W) x 262.7(D) x 44(H) mm (17.46x10.34x1.73 inch)		
Weight (g)	3,535g	4,050g	
Environmental			
Storage Temperature	-40 to 85°C (-40 to 185°F)		
Operating Temperature	-40 to 85°C (-40 to 185°F)		
Operating Humidity	5% to 95% Non-condensing		
Regulatory approvals			
EMC	CE EMC (EN 55024, EN 55032), FCC Part 15 B, IEC 61850/ IEEE1613		
EMI	EN 55032, CISPR32, EN 61000-3-2, EN 61000-3-3, FCC Part 15B class A		
EMS	EN 55024 (IEC/EN 61000-4-2 (ESD), IEC/EN 61000-4-3 (RS),IEC/EN 61000-4-4 (EFT), IEC/EN 61000-4-5 (Surge), IEC/EN 61000-4-6 (CS), IEC/EN 61000-4-8(PFMF), IEC/EN 61000-4-11 (DIP))		
Shock	IEC 60068-2-27		
Free Fall	IEC 60068-2-31		
Vibration	IEC 60068-2-6		
Safety	EN 60950-1		
Other	IEC 61850/ IEEE1613		
MTBF	297,924 hrs	262,968 hrs	
Warranty	5 ye	ears	

^{*}NOTE: This function is available by request only

Ordering Information



Code Definition	10/100Base-T(X) Port Number	Additional Port Number	Additional Port Type	Model Type
Option	- 24 : 24 ports	- 2: 2 ports	- GC: gigabit combo port	-LV: Dual 24/48VDC (24~72VDC) power inputs -HV: Dual 100~370VDC/ 100~240VAC power inputs

	Model Name	Description
Available Model	RES-P9242GCL-LV	Industrial IEC 61850-3 26-port rack mount managed Ethernet switch with 24x10/100Base-T(X) and 2xGigabit combo ports, SFP socket, low-voltage power inputs
	RES-P9242GCL-HV_US	Industrial IEC 61850-3 26-port rack mount managed Ethernet switch with 24x10/100Base-T(X) and 2xGigabit combo ports, SFP socket, high-voltage power inputs, US power cord
RES-P9242GCL-HV UK		Industrial IEC 61850-3 26-port rack mount managed Ethernet switch with 24x10/100Base-T(X) and 2xGigabit combo ports, SFP socket, high-voltage power inputs, UK power cord
	RES-P9242GCL-HV_EU	Industrial IEC 61850-3 26-port rack mount managed Ethernet switch with 24x10/100Base-T(X) and 2xGigabit combo ports, SFP socket, high-voltage power inputs, EU power cord
	RES-P9242GCL-HV_JP	Industrial IEC 61850-3 26-port rack mount managed Ethernet switch with 24x10/100Base-T(X) and 2xGigabit combo ports, SFP socket, high-voltage power inputs, JP power cord

Packing List

- RES-P9242GCL-LV/HV x 1
- ORing Tool CD x 1
- Quick Installation Guide x 1
- Rack-mount Kit x 1
- Power Cable (for HV model only) x 2
- Console Cable x 1

Optional Accessories

- Open-Vision M500 : Powerful Network Management Windows Utility Suit, 500 IP devices
- SFP100M series : 100Mbps SFP optical transceiver
- SFP 1G series : 1Gbps SFP optical transceiver
- DBU-01: Data backup unit device