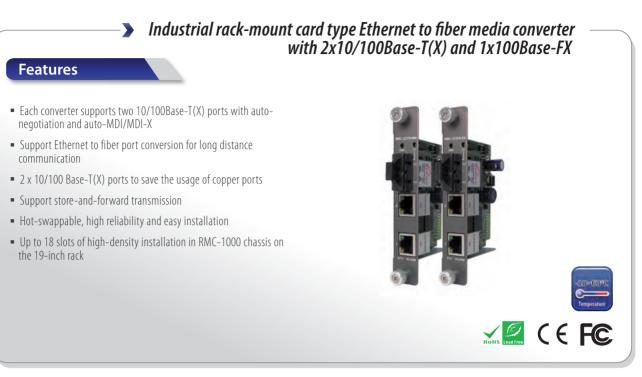
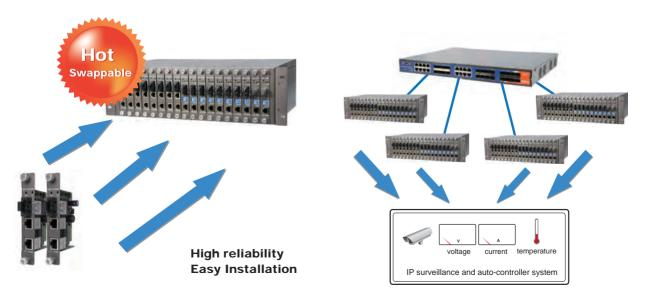
## **RMC-121FB Series**

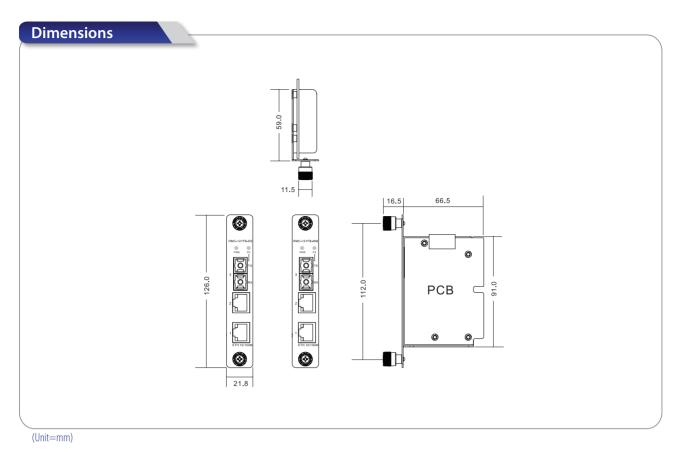




## Introduction

RMC-121FB series are industrial rack-mount card type Ethernet to fiber media converters for the rack-mount chassis box of RMC-1000, as these converters are hot-swappable and can be easily installed on RMC-1000. RMC-121FB series provide media conversion between 2x10/100Base-T(X) and 1x100Base-FX. RMC-121 series allow you to extend communication distance by optical fiber. RMC-121FB series support MDI/MDIX auto detection, so you don't need to use crossover wires. Therefore, the RMC-121FB series, with RMC-1000 as their host, are reliable media converters that can satisfy most demands of operating environment.





## Specifications

ORing Card-T	ype Media Converter Model	RMC-121FB-MM-SC	RMC-121FB-SS-SC		
Physical Ports					
10/100Base-T(X) Ports in RJ45 Auto MDI/MDIX		2	2		
100Base-FX fiber P	ort				
	Fiber Ports Number	1	1		
	Fiber Ports Standard	100Base-FX	100Base – FX		
	Fiber Mode	Multi-mode	Single-mode		
	Fiber Diameter (µm)	62.5/125 μm 50/125 μm	9/125 µm		
	Fiber Optical Connector	SC	SC		
Fiber Ports	Typical Distance (km)	2 km	30 km		
Specifications	Wavelength (nm)	1310 nm	1310 nm		
	Max. Output Optical Power (dBm)	-14 dBm	-8 dBm		
	Min. Output Optical Power (dBm)	-23.5 dBm	-15 dBm		
	Max. Input Optical Power (Saturation)	OdB	0 dBm		
	Min. Input Optical Power (Sensitivity)	-31 dBm	-34 dBm		
	Link Budget (dB)	7.5 dB	19 dB		
Technology					
Ethernet Standards IEE		E 802.3 for 10Base–T E 802.3u for 100Base–TX and 100Base–FX E 802.3xfor flow control			
Processing Sto		ne-and-Foward			

LED Indicators				
Power Indicator	Green : Power LED x 1			
10/100Base-T(X) RJ45 Port Indicator	Green for port Link/Act. Amber for Duplex/Collision			
100Base-FX Fiber Port Indicator	Green for fiber port Link/Act			
Power				
Power Consumption (Typ.)	4.5 Watts			
Overload Current Protection	Present			
Physical Characteristics				
Dimensions (W x D x H)	21.8 (W) x 73.1 (D) x 126 (H) mm			
Weight (g)	137 g			
Environmental				
Storage Temperature	-40 to 85°C(-40 to 185°F)			
Operating Temperature	-10 to 60°C (14 to 140°F)			
Operating Humidity	5% to 95% Non-condensing			
Regulatory Approvals				
EMI	FCC Part 15, CISPR (EN55022) class A			
EMS	EN61000-4-2 (ESD), EN61000-4-3 (RS), EN61000-4-4 (EFT), EN61000-4-5 (Surge), EN61000-4-6 (CS), EN61000-4-8, EN61000-4-11			
Shock	IEC60068-2-27			
Free Fall	IEC60068-2-32			
Vibration	IEC60068-2-6			
Warranty	2 years			

Ordering Information

Code Definition	10/100Base-T(X) Port Number	Fiber Port Number	Fiber Port Type	Fiber Optical Mode	Fiber Optical Connector
Option	- <b>2</b> : 2 port	- <b>1</b> : 1 port	- <b>F</b> : 100Base-FX	- <b>MM</b> : Multi-mode - <b>SS</b> : Single-mode	- <b>SC</b> : SC Connector

Model	Model Name	Description	
	RMC-121FB-MM-SC	ndustrial Rack-mount card type Ethernet to fiber media converter with 2x10/100Base-T(X) and 1x100Base-FX, multi-mode, lkm/1310nm, SC connector	
	RMC-121FB-SS-SC	Industrial Rack-mount card type Ethernet to fiber media converter with 2x10/100Base-T(X) and 1x100Base-FX, single-mode, 30km/1310nm, SC connector	
Packing List • RMC-121FB • Quick Installation Guide		Optional Accessories (Can be purchased separately) • FPC series : Fiber Patch cord	